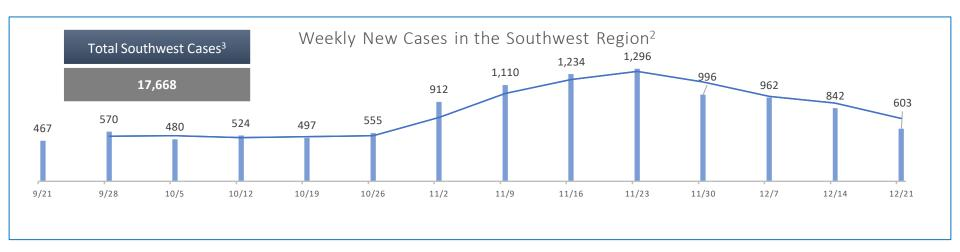
# **REGIONAL COVID-19 UPDATE**

## Southwest Kansas

#### Southwest Kansas Hospital Summary – HHS Protect<sup>1</sup>

Date(s) Reported 12/18-21/21			Staffing		Hospitalized COVID Patients			Adult Staffed ICU Bed* and Ventilator Availability					
District <sup>1a</sup>	Hospitals Reporting		Number of Hospitals Anticipating Critical Staffing Shortages this Week	shortages this	Confirmed	Hospitalized Confirmed or Suspected COVID Patients	ICU Beds with Suspected or Confirmed COVID patients	Total Adult Staffed ICU Beds	Adult Staffed ICU Beds Available	Percentage of <b>Adult</b> <b>Staffed</b> ICU Beds Available	Ventilators Available	Ventilators Used for COVID Patients	Reported COVID Deaths***
SW	18	100%	7	39%	64	66	11	20	3	15%	60	7	0
Kansas	125		48	38%	987	1,065	251	791	182	23%	854	132	21

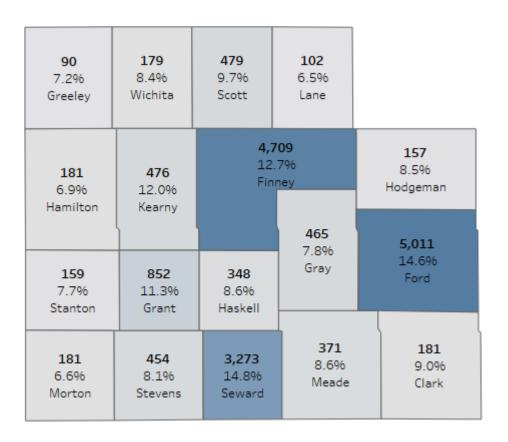


- 1. HHS Protect statistics are based on the most recent self-reported entries to the HHS Teletracking system. The Hospitals Reporting indicates the number of facilities reporting at least one data point for the day 1a. District is based on the county where the hospital resides. NOT the patients county of residence.
- 2.KDHE data updated Monday, Wednesday, and Friday <a href="https://www.coronavirus.kdheks.gov/160/COVID-19-in-Kansas">https://www.coronavirus.kdheks.gov/160/COVID-19-in-Kansas</a> Regions are determined by County. Cases are in patients county of residents.
- 3. A case is defined by a person who tested positive for the novel coronavirus (SARs-CoV-s), which causes Coronavirus Disease 2019 (COVID-19). Confirmed and probable cases are reported in this dashboard. A probable case is defined as a person with a) presumptive lab evidence (serology) with COVID-19 symptoms or epi-linked to a confirmed case, or b) no lab testing with COVID-19 symptoms and epi-linked to a confirmed case. Last updated today based on statistics from KDHE for Kansas residents
- \*The number of Adult Staffed ICU Beds available is derived by subtracting the reported number of Adult Staffed ICU Beds Occupied from the reported Total Adult Staffed ICU Beds. And, this includes ALL patients, not only COVID patients.
- \*\*\*Number of patients with suspected or laboratory-confirmed COVID-19 who died on the previous calendar day of reporting in the hospital and hospital ED.

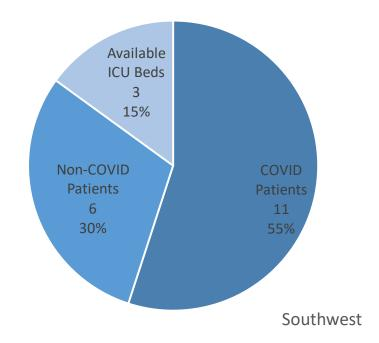


## REGIONAL COVID-19 UPDATE

## **Southwest Kansas**



#### Patients Hospitalized in Adult ICU Beds<sup>4</sup>



Total COVID-19 Cases and Percentage of County Population<sup>3</sup>

<sup>3.</sup> A case is defined by a person who tested positive for the novel coronavirus (SARs-CoV-s), which causes Coronavirus Disease 2019 (COVID-19). Confirmed and probable cases are reported in this dashboard. A probable case is defined as a person with a) presumptive lab evidence (serology) with COVID-19 symptoms or epi-linked to a confirmed case, or b) no lab testing with COVID-19 symptoms and epi-linked to a confirmed case. Last updated today based on statistics from **KDHE for Kansas residents** 

<sup>4.</sup> Derived from: Patients currently hospitalized in a designated adult ICU bed who have suspected or laboratory-confirmed COVID-19, The total number of staffed inpatient adult ICU beds and ICU Bed occupancy, as reported by hospitals daily to HHS.